Air Cargo Market Data - February 2025

Publication date: 19 March 2025

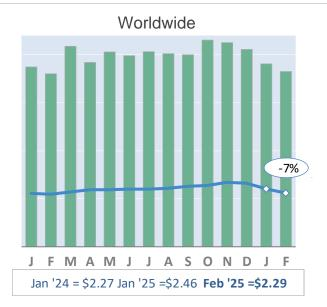


Database contains over 2 million transactions per month (over 100 airlines; over 16,000 different forwarders)

Actual Yields against Volume Development

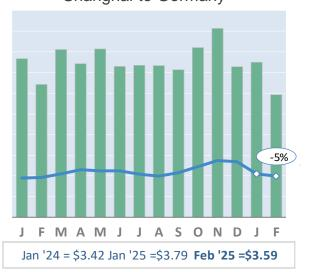
Latest **14** months — Actual yield including charges (in USD)

Chargeable weight development

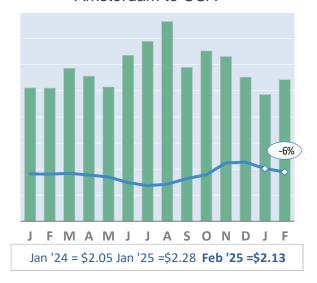


Hong Kong to USA J F M A M J J A S O N D J F Jan '24 = \$4.76 Jan '25 = \$5.33 Feb '25 = \$4.76

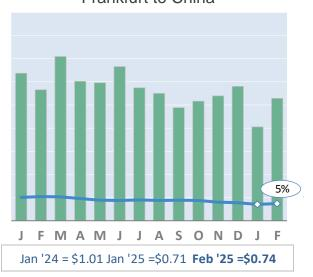
Shanghai to Germany



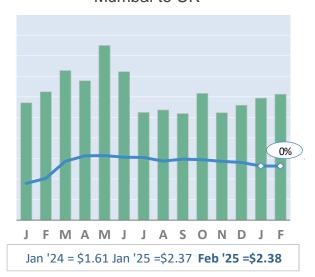
Amsterdam to USA



Frankfurt to China



Mumbai to UK



Air Cargo Market Data - February 2025

Publication date: 19 March 2025



Database contains over 2 million transactions per month (over 100 airlines; over 16,000 different forwarders)

Monthly Change Year-on-Year - Weight and Yield



Monthly Change Year-on-Year – Weight per Origin Region

Chargeable weight (February 2025)



Monthly Change Year-on-Year – Weight per Product Category

Chargeable weight (February 2025)



p. 2/2